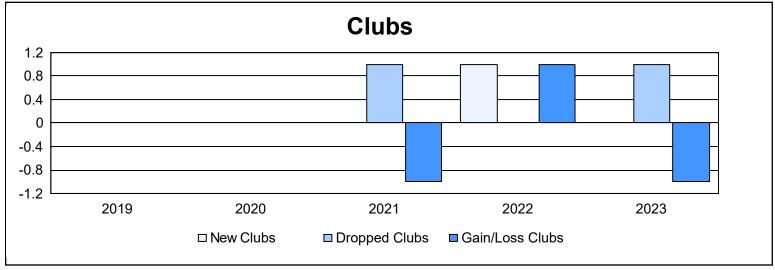
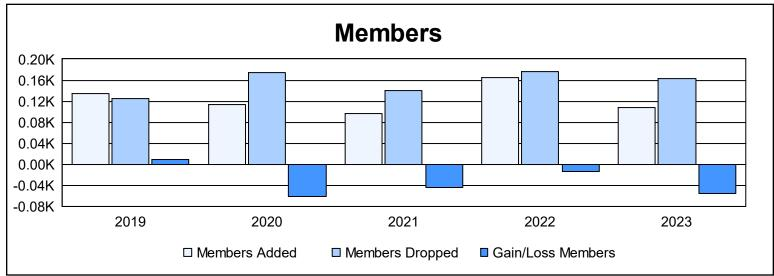
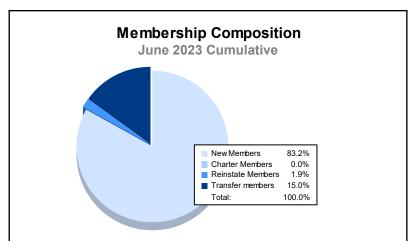
District 25 A

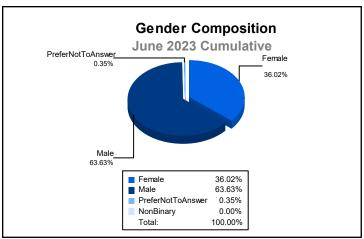
As of June 2023 Cumulative

Year	New Clubs	Dropped Clubs	Gain/ Loss Clubs	New Members	Charter Members	Reinstate Members	Transfer Members	Total Member Added	Total Members Dropped	Gain/ Loss Members
2018-2019	0	0	0	115	0	10	9	134	125	9
2019-2020	0	0	0	101	0	9	3	113	175	-62
2020-2021	0	1	-1	76	0	18	2	96	141	-45
2021-2022	1	0	1	104	30	22	8	164	177	-13
2022-2023	0	1	-1	89	0	2	16	107	162	-55
Average	0	0	0	97	6	12	8	123	156	-33









MBR0065 Page 2 of 2 5/10/2024 0:26:52PM